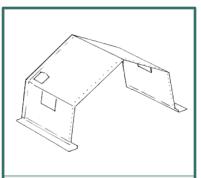
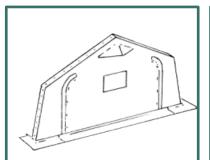


The components of TEMS are categorized into tentage types of which there are two height sizes: the Main and the Extended. The Main type is associated with the Breezeway and Carrefour types. All TEMS sections are made of polyester / cotton and polyvinyl chloride textile materials and meet stringent requirements for safety, durability and weather resistance.

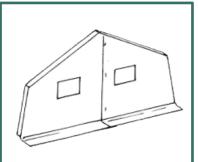
The part number below the item name refers to the NATO Stock Number (NSN) when prefixed by "8340-21-".



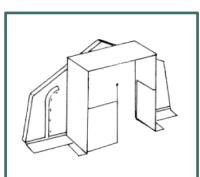
Centre Section, Main 859-3166



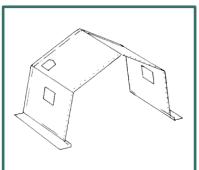
Front Wall, Main 859-3161



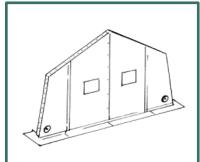
Rear Wall, Centre Split, Main 859-3164



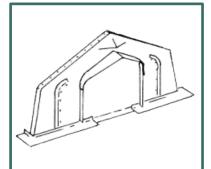
Rear Wall, Vehicle Attachment, Main 859-3163



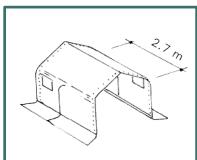
Centre Section, Extended 885-0890



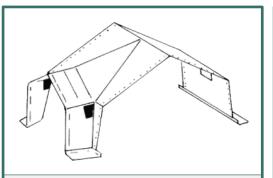
End Wall, Extended 885-0889



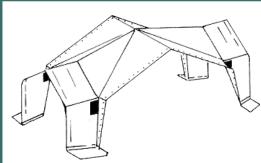
Front Wall, Interconnect,
Main
900-3930



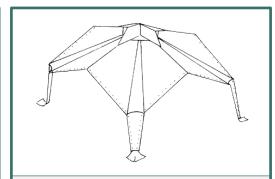
Lateral Corridor 902-0355



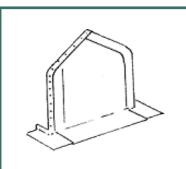
Breezeway, Centre Section 886-4413



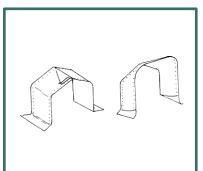
Dual Breezeway, Centre Section 902-4164



Carrefour 882-6891



Breezeway, Door 886-4414



Canopy, Breezeway 886-4415